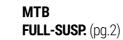




WE BELIEVE THAT **RIDING A BIKE** IS ABOUT **BEING FASTER!**

FASTER THAN WALKING, FASTER THAN CARS STUCK IN A TRAFFIC JAM, FASTER THAN YOUR TRAINING PARTNER, FASTER THAN YOU WERE BEFORE!

JUST FEEL YOUR **HEART BEATING FASTER....**











RACE (pg.18)

TRAIL (pg.20)

MTB HARDTAIL (pg.24)







TEAM (pg.27)

RACE (pg.30)

SPORT(pg.37)

MODO (pg.42)

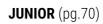


ROAD & GRAVEL (pg.54)



URBAN (pg.65)















F.L.Y (pg.78)

RACER (pg.81)

MODO (pg.83)



BE**FASTER**



.



WHY?

We belong to the tribe that hold their breaths waiting for the sound of a starting gun. We uuuhhh and ouch watching World Cup courses: **rock gardens, boulders, drops, rooty uphills, muddy slopes and supersonic passages**... natural or artificial, fast and scary. Cross country mountain biking is getting faster and harder! It is not enough to be just skilled; it's about being extremely versatile and proving the mastery in every single aspect that may count.

At Superior we cheer every rider, from kids and dark horses to masters and elite. We always have this 'hurrah' feeling when we see them go over the obstacles, sigh with relief after narrowly escaped crashes and we never ever say: We would do it better! because we wouldn't! The only thing we can improve - bikes! And this is what we decided **to focus on!**






Racing means speed, therefore we never doubted what our ultimate goal should be! Being fast, however consists of tiny elements that need to be fit together. We wanted to **go as far as possible and equip our bikes with the best solutions available.** This is why we re-thought the geometry, re-designed the frame and suspension. The final product? A bike that is **fully prepared for current XC courses** and the growing demands of the riders.



We also knew we wanted to bring new light to our portfolio and that is why **Superior XC Team** became a part of our crew. **They are born fighters** and have the experience we need...With their help we can make the riders even faster.



WHO WILL RIDE IT?

For those who live from **race to race**. For those who wake up early in the morning when the fog is thick and the rain is just about to start.

For those who ride against all odds, when common sense tells to stay home, but common sense knows nothing about **passion for cycling.**





For those who **set goals for each competition**, who want to challenge another uphill, another technical downhill, another timed lap.

For those who promised their **friends to support them**, to reach out for victory for their club.

For those who cannot let other people down, who will do their very **best to reach their goals.**







Linda IndergandSuperior XC Team, Women Elite Rider

After her race at MTB World Cup in Nove Město na Morave (6th place)

"Bike was really flying up the hill because it's light and I enjoyed every single downhill and corner because it's more stable and safer over the rocks and roots. The fork and the stamp were working really well and I chose this bike because I felt good on it since the first pedal stroke. That the result was so good, makes it even better."



Fabian HaugSuperior XC Team Manager and Mechanic

,For me, coming from gravity related biking, the new frame is a huge step forward for more down-hill capability and fun in the technical descents. I like the longer reach and slacker design as well as the really low top tube, which gives more freedom to move the bike through rough terrain actively. Together the stiffness of the frame, the central riding position and the incredible lightweight structure make the new Superior XF 29 a real rocket on and off the racetrack.



Jan VastlSuperior XC Team, Men Elite Rider

"The biggest advantage for me is the new geometry. The new head tube angle and longer top tube help me in the technical sections, make me more confident and faster in the downhills! The frame is lighter, stiffer and with better handling. The perfect bike for the new modern XCO tracks."





IT'S ALL ABOUT THE **WEIGHT!**We love carbon fibre. It's durable, r

We love carbon fibre. It's durable, resilient, mouldable, easily manipulated to balance stiffness and flexibility and most of all... it is lightweight! Our frames are made of CRB Pro High-Modulus-special carbon fibres, which help to lower the weight of the frame by 10%, and still gaining the raise of its lateral stiffness. The technology itself requires experience and skill. The production processes are meticulously controlled, which include influencing fabrication methods and final quality. It all allowed us to create a 1717-gramm full suspension cross country frame that we believe will make you rule the race courses.

BECAUSE
WE
BELIEVE
IN
QUALITY





NEWKINEMATIC SYSTEM

The goal was to create a system that offers sensitive characteristics at the beginning of the travel, the perfect support from the sag point onwards, plus an optimised end progression. For the rider this means: smooth damping during fast passages, a balance between stiffness and suspension response during dynamic climbing and safety in steep sections.





11.



TEAM XF 29 ISSUE R

MATTE CARBON/CHROME/TEAM RED



Carbon MTB Race Pro SU-01, FRAME

Advanced Race Geometry, Travel 100 mm, Carbon swingarm, Boost Thru Axle 148x12 mm

DT Swiss OPM O.D.L. 100 Race,

Tapered, 15x100mm axle, 100mm

DT SWISS R535 ONE AL REMOTE REAR SUSPENSION

READY 190/45mm

CRANKSET Race Face NEXT SL, 34T

FORK

SHIMANO XTR RD-M9100 Shadow REAR DERAILLEUR

SHIMANO XTR SL-M9100 Rapidfire SHIFTER

Plus, 12-speed

BRAKES SHIMANO XTR BL-M9100/BR-M9100, hydraulic disc brake

WHEELSET DT Swiss XRC 1200 Spline 25

TIRES

Schwalbe Racing Ralph SnakeSkin TL Easy, 29x2.25*, ADDIX Speed/ Schwalbe Racing Ray SnakeSkin TL Easy, 29x2.25*, ADDIX

Speedgrip

17.5"(M), 15.5"(S), 19.0"(L), 21.0"(XL)

TEAM XF 29 ISSUE

MATTE CARBON/CHROME/TEAM RED

FRAME Carbon MTB Race Pro SU-01, Advanced Race Geometry, Travel

100 mm, Carbon swingarm, Boost Thru Axle 148x12 mm

DT Swiss OPM O.D.L. 100 Race,

Tapered, 15x100mm axle, 100mm

REAR SUSPENSION DT SWISS R535 ONE AL REMOTE

READY 190/45mm

CRANKSET Race Face NEXT SL. 3

REAR DERAILLEUR SHIMANO XTR RD-M9100 Shadow

SHIMANO XTR SL-M9100 Rapidfire SHIFTER

Plus, 12-speed

BRAKES SHIMANO XTR BL-M9100/BR-M9100, hydraulic disc brake

WHFFI SFT DT Swiss XR 1501 Spline 25

Schwalbe Racing Ralph SnakeSkin TIRES

TL Easy, 29x2.25", ADDIX Speed/ Schwalbe Racing Ray SnakeSkin

TL Easy, 29x2.25", ADDIX

17.5"(M), 15.5"(S), 19.0"(L), 21.0"(XL)



MATTE CARBON/CHROME/TEAM RED



Carbon MTB Race Pro SU-01,

Advanced Race Geometry, Travel 100 mm, Carbon swingarm, Boost

Thru Axle 148x12 mm

DT Swiss OPM O.D.L. 100, Tapered, FORK 15x100mm axle, 100mm travel

REAR SUSPENSION DT SWISS R535 ONE AL REMOTE

READY 190/45mm

CRANKSET SHIMANO XT FC-M8120 Hollow-

tech II, 36T

REAR DERAILLEUR SHIMANO XT RD-M8100 Shadow

SHIFTER SHIMANO DEORE XT SL-M8100

RapidFire Plus, 12-speed

BRAKES SHIMANO XT BL-M8100/BR-M8100, hydraulic disc brake

WHEELSET DT Swiss X 1700 Spline 25

Tubeless

DT Swiss X 1700 Spline 25

15.5"(S), 17.5"(M), 19"(L), 21"(XL)



TEAM XF 29 LTD

MATTE TROOPER GREEN/BLACK/RED



FRAME

Carbon MTB Race Pro BF-1601, Race Geometry, 100mm Travel, Carbon Swingarm, Thru Axle 12X142 mm

DT Swiss OPM O.D.L. 100, Tapered, 15x100mm axle, 100mm travel

REAR SUSPENSION DT SWISS X313 Remote

165/38mm

CRANKSET SHIMANO SLX FC-M7100 Hollowtech II. 34T

REAR DERAILLEUR SHIMANO SLX RD-M7100 Shadow

SHIFTER SHIMANO SLX SL-M7100-R

RapidFire Plus, 12-speed SHIMANO BL-MT401/BR-MT400,

BRAKES hydraulic disc brake

SHIMANO MT400 hubs, Stars WHEELSET

J25D rims, Sapim Race spokes

Schwalbe Racing Ralph

Performance, 29x2.25", ADDIX

15.5"(S), 17.5"(M), 19"(L), 21"(XL) SIZE

XF 979 RC

MATTE SLATE GREY/SILVER/RED



FRAME Carbon MTB Race Pro SU-01.

> Advanced Race Geometry, Travel 100 mm, Carbon swingarm, Boost

Thru Axle 148x12 mm

DT Swiss OPM O.D.L. 100, Tapered,

15x100mm axle, 100mm travel

DT SWISS X313 Remote REAR SUSPENSION

190/45mm

CRANKSET SHIMANO XT FC-M8120

Hollowtech II, 36T

REAR DERAILLEUR SHIMANO XT RD-M8100 Shadow

Plus

SHIFTER SHIMANO SLX SL-M7100-IR RapidFire Plus, 12-speed

BRAKES

WHEELSET

SHIMANO XT BI -M8100/BR-

M8100, hydraulic disc brake DT Swiss X 1900 Spline 25

TIRES Schwalbe Racing Ray Performance

TL-Ready, 29x2.25", ADDIX / Schwalbe Racing Ralph Performance TL-Ready, 29x2.25", ADDIX

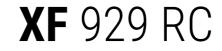
Speedgrip

15.5"(S), 17.5"(M), 19"(L), 21"(XL)

Our XF Team bikes are the weapons of choice for many top-level riders. XF979 RC uses the same frame and features as our top XF TEAM models, just for this model we choose the balance of the best possible components for wider riders group.

XF979 RC bike is not only for World Cup riders but for anyone who wants to be fast on a bike. You can be an athlete, skier, football player or climber, XF797 RC is the perfect MTB bike to your fast cross country riding.

Petr LAVIČKA, Product Manager



MATTE RED/WHITE/SILVER



Carbon MTB Race Pro SU-01, FRAME

Advanced Race Geometry, Travel 100 mm, Carbon swingarm, Boost

Thru Axle 148x12 mm

RockShox Recon RL, Tapered, SoloAir,

15x110mm axle100mm travel

REAR SUSPENSION DT SWISS X313 Remote

190/45mm

CRANKSET ONE1 TAM38D-B36NC, 36T

REAR DERAILLEUR SHIMANO SLX RD-M7100 Shadow

SHIFTER SHIMANO SLX SL-M7100-R

RapidFire Plus, 12-speed

BRAKES SHIMANO BL-MT401/BR-MT400.

hydraulic disc brake

WHEELSET SHIMANO MT400 hubs, Stars

J25D rims, Sapim Race spokes

Schwalbe Racing Ralph

Performance, 29x2,25", ADDIX

SIZE 15.5"(S), 17.5"(M), 19"(L), 21"(XL)



FRAME Carbon MTB Trail SU-01, Advanced Trail Geometry, Travel 130 mm, Carbon swingarm, Boost Thru Axle 12x148 mm

> RockShox Revelation, Tapered, 15x110mm axle, 140mm travel

REAR SUSPENSION RockShox Monarch RT3 190/51mm

FORK

CRANKSET SHIMANO XT FC-M8120 Hollowtech II. 36T

REAR DERAILLEUR SHIMANO XT RD-M8100 Shadow Plus

SHIFTER SHIMANO DEORE XT SL-M8100 RapidFire Plus, 12-speed

SHIMANO XT BL-M8100/BR-BRAKES M8100, hydraulic disc brake

WHEELSET DT Swiss M 1900 Spline 30

Tubeless

TIRES Schwalbe Nobby Nic SnakeSkin TL

Easy, 29x2.35", ADDIX Speedgrip

SIZE 15.5"(S), 17.5"(M), 19"(L), 21"(XL)



FRAME Carbon MTB Trail SU-01, Advanced

Trail Geometry, Travel 130 mm, Carbon swingarm, Boost Thru Axle

12x148 mm

RockShox Revelation, Tapered, 15x110mm axle, 140mm travel

REAR SUSPENSION RockShox Monarch RT3

190/51mm

CRANKSET SHIMANO SLX FC-M7120 Hollowtech II. 34T

REAR DERAILLEUR

FORK

SHIMANO XT RD-M8100 Shadow

SHIFTER SHIMANO SLX SL-M7100-R RapidFire Plus, 12-speed

BRAKES SHIMANO BL-M6000/BR-M615.

hydraulic disc brake

WHEELSET DT Swiss M 1900 Spline 30 Tubeless

TIRES Schwalbe Nobby Nic Performance,

29x2.35". ADDIX

15.5"(S), 17.5"(M), 19"(L), 21"(XL) SIZE

XF 939 TR

MATTE TROOPER GREEN/BLACK



Alu X6 Ultralite MTB Trail SU-02, FRAME

Advanced Geometry, Travel 130 mm, Alu swingarm, Boost Thru Axle 12x148 mm

RockShox Revelation, Tapered, 15x110mm axle, 140mm travel REAR SUSPENSION RockShox Monarch RT 190/51mm

CRANKSET

FORK

SHIFTER

BRAKES

TIRES

SHIMANO SLX FC-M7120 Hollowtech II, 34T

REAR DERAILLEUR SHIMANO XT RD-M8100 Shadow

Plus

SHIMANO SLX SL-M7100-R RapidFire Plus, 12-speed SHIMANO BL-M6000/BR-M615.

hydraulic disc brake

WHEELSET DT Swiss M 1900 Spline 30

Tubeless

Schwalbe Nobby Nic Performance,

29x2.35", ADDIX

SIZE 15.5"(S), 17.5"(M), 19"(L), 21"(XL)

XF 909



MATTE SILVER/BLACK

RockShox Judy Silver TK R, Tapered, SoloAir, 15x110mm axle, 120mm travel

Alu X6 Ultralite MTB Trail SU-02, Advanced Geometry, Travel 130 mm, Alu swing-

arm, Boost Thru Axle 12x148 mm REAR SUSPENSION RockShox Monarch RT 190/51mm

CRANKSET ONE1 TAM38D-B36NC, 36T

FRAME

REAR DERAILLEUR SHIMANO SLX RD-M7100 Shadow Plus

SHIMANO SLX SL-M7100-R RapidFire Plus, 12-speed SHIFTER BRAKES SHIMANO BL-MT401/BR-MT400, hydraulic disc brake WHEELSET SHIMANO MT400 hubs, Stars J25D rims, Sapim Leader spoke

TIRES Schwalbe Rapid Rob KevlarGuard, 29x2.25"

SIZE 15.5"(S), 17.5"(M), 19"(L), 21"(XL)

XF 919



FRAME Alu X6 Ultralite MTB Trail SU-02, Advanced Geometry, Travel 130 mm, Alu swing-

arm. Boost Thru Axle 12x148 mm

FORK RockShox Recon RL, Tapered, SoloAir, 15x110mm axle, remote Lockout, 130mm

REAR SUSPENSION RockShox Monarch RT 190/51mm

CRANKSET SHIMANO SLX FC-M7120 Hollowtech II. 34T REAR DERAILLEUR SHIMANO SLX RD-M7100 Shadow Plus

SHIFTER SHIMANO SLX SL-M7100-R RapidFire Plus, 12-speed BRAKES SHIMANO BL-MT401/BR-MT400, hydraulic disc brake

WHEELSET SHIMANO MT400 hubs, Stars J25D rims, Sapim Race spokes

TIRES Schwalbe Racing Ralph Performance, 29x2.25", ADDIX

SIZE 15.5"(S), 17.5"(M), 19"(L), 21"(XL)

MATTE BLACK/DARK SILVER



24.



TEAM 29 ISSUE R

MATTE CARBON/CHROME/TEAM RED



FRAME

Carbon MTB Race Pro High Modulus, Advanced Race Geometry, Boost Thru Axle

148x12mm

DT Swiss OPM O.D.L. 100 Race, Tapered, 15x100mm axle, 100mm

CRANKSET Race Face NEXT SL, 34T

REAR DERAILLEUR SHIMANO XTR RD-M9100 Shadow

SHIMANO XTR SL-M9100 Rapidfire SHIFTER

Plus, 12-speed

BRAKES SHIMANO XTR BL-M9100/BR-

M9100, hydraulic disc brake

WHEELSET DT Swiss XRC 1200 Spline 25

Schwalbe Racing Ralph SnakeSkin TL Easy, 29x2.25*, ADDIX Speed/ Schwalbe Racing Ray SnakeSkin TL Easy, 29x2.25*, ADDIX

Speedgrip

15.5"(S), 17.5"(M), 19"(L), 21"(XL)

TEAM 29 ISSUE

MATTE CARBON/CHROME/TEAM RED

Carbon MTB Race Pro High FRAME

REAR DERAILLEU

Modulus, Advanced Race Geometry, Boost Thru Axle

148x12mm

DT Swiss OPM O.D.L. 100 Race, Tapered, 15x100mm axle, 100mm

Race Face NEXT SL. 34T CRANKSET

> SHIMANO XTR RD-M9100 Shadow Plus

SHIFTER SHIMANO XTR SL-M9100 Rapidfire Plus, 12-speed

BRAKES SHIMANO XTR BL-M9100/BR-M9100, hydraulic disc brake

WHEELSET DT Swiss XR 1501 Spline 25

Schwalbe Racing Ralph SnakeSkin TIRES

TL Easy, 29x2.25", ADDIX Speed/ Schwalbe Racing Ray SnakeSkin TL Easy, 29x2.25", ADDIX

Speedgrip

SIZE 15.5"(S), 17.5"(M), 19"(L), 21"(XL)

TEAM 29 ELITE

MATTE CARBON/CHROME/TEAM RED



FRAME

FORK

Carbon MTB Race Pro High Modulus, Advanced Race Geometry, Boost Thru Axle

148x12mm

DT Swiss OPM O.D.L. 100, Tapered, 15x100mm axle, 100mm travel

SHIMANO XT FC-M8100 CRANKSET

Hollowtech II, 36T

REAR DERAILLEUR SHIMANO XT RD-M8100 Shadow

SHIFTER SHIMANO DEORE XT SL-M8100 RapidFire Plus, 12-speed

BRAKES SHIMANO XT BL-M8100/BR-

M8100, hydraulic disc brake DT Swiss X 1700 Spline 25

WHEELSET

Schwalbe Racing Ray Performance TL-Ready, 29x2.25", ADDIX / Schwalbe Racing Ralph Perfor-

mance TL-Ready, 29x2.25", ADDIX Speedgrip

SIZE 15.5"(S), 17.5"(M), 19"(L), 21"(XL)

MATTE SLATE GREY/SILVER/RED



FRAME Carbon MTB Race Pro Mid Modulus, Race Geometry, Boost

Thru Axle 148x12 mm

DT Swiss OPM O.D.L. 100, Tapered, FORK 15x100mm axle, 100mm travel

SHIMANO XT FC-M8100

Hollowtech II, 36T REAR DERAILLEUR SHIMANO XT RD-M8100 Shadow

CRANKSET

BRAKES

WHEELSET

Plus

SHIFTER SHIMANO DEORE XT SL-M8100

RapidFire Plus, 12-speed SHIMANO XT BL-M8100/BR-

M8100, hydraulic disc brake DT Swiss X 1900 Spline 25

Tubeless

TIRES Schwalbe Racing Ray Performance

TL-Ready, 29x2.25", ADDIX / Schwalbe Racing Ralph Performance TL-Ready, 29x2.25", ADDIX

Speedgrip

SIZE 15.5"(S), 17.5"(M), 19"(L), 21"(XL)

XP 979



Carbon MTB Race Pro Mid Modulus, Race Geometry, Boost Thru Axle 148x12 mm FRAME

FORK DT Swiss OPM O.D.L. Tapered, 15x110mm axle, remote Lockout, 100mm travel

CRANKSET SHIMANO XT FC-M8100 Hollowtech II. 36T REAR DERAILLEUR SHIMANO XT RD-M8100 Shadow Plus

SHIFTER SHIMANO SLX SL-M7100-IR RapidFire Plus, 12-speed BRAKES SHIMANO XT BL-M8100/BR-M8100, hydraulic disc brake

WHEELSET DT Swiss X 1900 Spline 25 Tubeless

Schwalbe Racing Ray Performance TL-Ready, 29x2.25", ADDIX / Schwalbe Racing Ralph Performance TL-Ready, 29x2.25", ADDIX Speedgrip TIRES

15.5"(S), 17.5"(M), 19"(L), 21"(XL) SIZE



MATTE RED/WHITE/SILVER



FRAME Carbon MTB Race Pro Mid Modulus, Race Geometry, Boost Thru Axle 148x12 mm

FORK DT Swiss OPM O.D.L. 100, Tapered, 15x100mm axle, 100mm travel

SHIMANO XT FC-M8100 Hollowtech II, 36T CRANKSET REAR DERAILLEUR SHIMANO SLX RD-M7100 Shadow Plus

SHIFTER SHIMANO SLX SL-M7100-R RapidFire Plus, 12-speed BRAKES SHIMANO BL-M6000/BR-M615, hydraulic disc brake

WHEELSET DT Swiss X 1900 Spline 25 Tubeless

Schwalbe Racing Ray Performance TL-Ready, 29x2.25", ADDIX / Schwalbe Racing Ralph Performance TL-Ready, 29x2.25", ADDIX Speedgrip TIRES

SIZE 15.5"(S), 17.5"(M), 19"(L), 21"(XL)





XP 929



FRAME Carbon MTB Race Pro Mid Modulus, Race Geometry, Boost Thru Axle 148x12 mm FORK RockShox Recon RL, Tapered, SoloAir, 15x100mm axle, remote Lockout, 100mm

ONE1 TAM38D-B36NC, 36T CRANKSET

REAR DERAILLEUR

SIZE

SHIMANO SLX RD-M7100 Shadow Plus

SHIFTER SHIMANO SLX SL-M7100-R RapidFire Plus, 12-speed BRAKES SHIMANO BL-MT401/BR-MT400, hydraulic disc brake WHEELSET SHIMANO MT400 hubs, Stars J25D rims, Sapim Race spokes TIRES Schwalbe Racing Ralph Performance, 29x2.25", ADDIX

15.5"(S), 17.5"(M), 19"(L), 21"(XL)

MATTE RED/WHITE/SILVER



MATTE SILVER/BLACK

MATTE BLACK/DARK SILVER



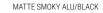
FRAME Alu X6 Ultralite, Race Geometry, Boost Thru axle 148x12mm

FORK RockShox Recon RL, Tapered, SoloAir, 15x100mm axle, remote Lockout, 100mm

SHIMANO XT FC-M8100 Hollowtech II, 36T CRANKSET REAR DERAILLEUR SHIMANO XT RD-M8100 Shadow Plus

SHIFTER SHIMANO SLX SL-M7100-R RapidFire Plus, 12-speed BRAKES SHIMANO BL-MT401/BR-MT400, hydraulic disc brake WHEELSET SHIMANO MT400 hubs, Stars J25D rims, Sapim Race spokes TIRES Schwalbe Racing Ralph Performance, 29x2.25", ADDIX

SIZE 15.5"(S), 17.5"(M), 19"(L), 21"(XL)





XP 919



FRAME Alu X6 Ultralite, Race Geometry, Boost Thru axle 148x12mm RockShox 30 Silver TK, Tapered, SoloAir, QR Type, remote Lockout, 100mm travel

SHIMANO FC-MT610 Hollowtech II, 34T

CRANKSET REAR DERAILLEUR SHIMANO SLX RD-M7100 Shadow Plus

FORK

TIRES

SIZE

SHIFTER SHIMANO SLX SL-M7100-R RapidFire Plus, 12-speed SHIMANO BL-MT401/BR-MT400, hydraulic disc brake BRAKES WHEELSET SHIMANO MT400 hubs, Stars J25D rims, Sapim Race spokes Schwalbe Racing Ralph Performance, 29x2.25", ADDIX

15.5"(S), 17.5"(M), 19"(L), 21"(XL)





MATTE BLACK/DARK SILVER



Alu X6 Ultralite, Race Geometry, Boost Thru axle 148x12mm FRAME

FORK RockShox 30 Silver TK, Tapered, SoloAir, QR Type, remote Lockout, 100mm travel

CRANKSET ONE1 TAM38D-B36NC, 36T

REAR DERAILLEUR SHIMANO SLX RD-M7100 Shadow Plus

SHIMANO SLX SL-M7100-R RapidFire Plus, 12-speed SHIFTER BRAKES SHIMANO BB-RS500 PressFit, shell 41x92mm

WHEELSET SHIMANO MT400 hubs, Stars J25D rims, Sapim Leader spokes

TIRES Schwalbe Rapid Rob KevlarGuard, 29x2.10" SIZE 15.5"(S), 17.5"(M), 19"(L), 21"(XL)

MATTE BLACK/DARK SILVER



MATTE PETROL BLUE/SILVER/RED

XC 889



MATTE BLACK/DARK SILVER

FRAME Alu 6061 T6 Double Butted, Smooth Welding, Sport Geometry, Inner cable routing

FORK SR Suntour XCR32 LOR, 1-1/8", Air, QR Type, Lockout, 100mm travel

CRANKSET SHIMANO FC-MT500, 36-26T REAR DERAILLEUR SHIMANO XT RD-M781 Shadow

SHIFTER SHIMANO DEORE SL-M6000-L RapidFire Plus, 2-speed, SHIMANO DEORE SL-M6000-R RapidFire Plus, 10-speed

SHIMANO BL-MT200/BR-MT200, hydraulic disc brake BRAKES SHIMANO TX505 hubs, Stars J20S rims, Sapim Zinc spokes WHEELSET

TIRES Impac RidgePac, 29x2.10" SIZE 16"(S), 18"(M), 20"(L), 22"(XL)







MATTE BLACK/DARK SILVER/NEON YELLOW

XC 879



FRAME Alu 6061 T6 Double Butted, Smooth Welding, Sport Geometry, Inner cable routing

FORK SR Suntour XCR32 LOR, 1-1/8", Air, QR Type, Lockout, 100mm travel

CRANKSET SHIMANO FC-MT210, 46-30T
REAR DERAILLEUR SHIMANO DEORE RD-M592 Shadow

SHIMANO ALTUS SL-M2010-2L RapidFire Plus, 2-speed, SHIMANO ALTUS SL-

M2010-9R RapidFire Plus, 9-speed

BRAKES SHIMANO BL-MT200/BR-MT200, hydraulic disc brake
WHEELSET SHIMANO TX505 hubs, Stars J20S rims, Sapim Zinc spokes

TIRES Impac RidgePac, 29x2.10"

SIZE 16"(S), 18"(M), 20"(L), 22"(XL)

SHIFTER



XC 869



MATTE BRICK RED/NEON RED

FRAME Alu 6061 T6 Double Butted, Smooth Welding, Sport Geometry, Inner cable routing

 FORK
 SR Suntour XCR32 LO, 1-1/8°, Coil, QR Type, 100mm travel

 CRANKSET
 SHIMANO FC-MT210, 46-30T

REAR DERAILLEUR SHIMANO DEORE RD-M592 Shadow

SHIFTER SHIMANO ALTUS SL-M2010-2L RapidFire Plus, 2-speed, SHIMANO ALTUS SL-

M2010-9R RapidFire Plus, 9-speed

BRAKES SHIMANO BL-MT200/BR-MT200, hydraulic disc brake

WHEELSET SHIMANO TX505 hubs, Stars J20S rims, Sapim Zinc spokes

 TIRES
 Impac RidgePac, 29x2.10"

 SIZE
 16"(S), 18"(M), 20"(L), 22"(XL)



MATTE DARK BLUE/NEON BLUE

MATTE BLACK/DARK SILVER/NEON YELLOW



Alu 6061 T6 Double Butted, Smooth Welding, Sport Geometry, Inner cable routing FRAME FORK SR Suntour XCM HLO, 1-1/8", Coil, QR Type, Hydraulic Lockout, 100mm travel

CRANKSET SHIMANO FC-TY501, 46-30T REAR DERAILLEUR SHIMANO DEORE RD-M591-L

SHIFTER SHIMANO ALTUS SL-M315-2L RapidFire Plus, 2-speed, SHIMANO ALTUS SL-M315-8R RapidFire Plus, 8-speed

BRAKES SHIMANO BL-MT200/BR-MT200, hydraulic disc brake WHEELSET SHIMANO TX505 hubs, Stars J20S rims, Sapim Zinc spokes

TIRES Impac RidgePac, 29x2.10" SIZE 16"(S), 18"(M), 20"(L), 22"(XL)



XC 819



MATTE DARK BLUE/NEON BLUE

Alu 6061 T6 Double Butted, Smooth Welding, Sport Geometry, Inner cable routing FRAME

FORK SR Suntour XCT, 1-1/8", Coil, QR Type, Hydraulic Lockout, 100mm travel CRANKSET SHIMANO FC-TY501, 46-30T

SHIMANO ALTUS RD-M310-L REAR DERAILLEUR

SHIFTER SHIMANO ALTUS SL-M315-2L RapidFire Plus, 2-speed, SHIMANO ALTUS SL-M315-8R RapidFire Plus, 8-speed

BRAKES SHIMANO BL-MT200/BR-MT200, hydraulic disc brake SHIMANO TX505 hubs, Stars J20S rims, Sapim Zinc spokes WHEELSET

TIRES Impac RidgePac, 29x2.10" SIZE 16"(S), 18"(M), 20"(L), 22"(XL)



MATTE RADIOACTIVE YELLOW/BLACK



42.



MODO TEAM XF 29 ISSUE

MATTE CARBON/HOLOGRAM CHROME



Carbon MTB Race Pro SU-01,

Advanced Race Geometry, Travel 100 mm, Carbon swingarm, Boost Thru Axle 148x12 mm

DT Swiss OPM O.D.L. 100 Race, Tapered, 15x100mm axle, 100mm

DT SWISS R535 ONE AL REMOTE

READY 190/45mm, INCONTROL LM

CRANKSET Race Face NEXT SL, 34T

SHIMANO XTR RD-M9100 Shadow REAR DERAILLEUR

SHIFTER SHIMANO XTR SL-M9100 Rapidfire

Plus, 12-speed

BRAKES SHIMANO XTR BL-M9100/BR-

M9100, hydraulic disc brake

WHEELSET DT Swiss XR 1501 Spline 25

Schwalbe Racing Ralph SnakeSkin TL Easy, 29x2.25", ADDIX Speed/

Schwalbe Racing Ray SnakeSkin TL Easy, 29x2.25", ADDIX

Speedgrip

15.5"(S), 17.5"(M)

MODO XF 929 RC



FRAME Carbon MTB Race Pro SU-01, Advanced Race Geometry, Travel 100 mm, Carbon

swingarm, Boost Thru Axle 148x12 mm

RockShox Recon RL, Tapered, SoloAir, 15x110mm axle, remote Lockout, 100mm travel

REAR SUSPENSION DT SWISS X313 Remote 190/45mm

CRANKSET ONE1 TAM38D-B34NC, 34T

REAR DERAILLEUR

FRAME

FORK

SHIFTER

SHIMANO SLX RD-M7100 Shadow Plus

SHIFTER SHIMANO SLX SL-M7100-R RapidFire Plus, 12-speed BRAKES SHIMANO BL-MT401/BR-MT400, hydraulic disc brake SHIMANO MT400 hubs, Stars J25D rims, Sapim Race spokes WHEELSET TIRES Schwalbe Racing Ralph Performance, 29x2.25", ADDIX

SIZE 15.5"(S), 17.5"(M)

MODO XF 909



Alu X6 Ultralite MTB Trail SU-02, Advanced Geometry, Travel 130 mm, Alu swing-

arm, Boost Thru Axle 12x148 mm

RockShox Judy Silver TK R, Tapered, SoloAir, 15x110mm axle, 120mm travel

REAR SUSPENSION RockShox Monarch RT 190/51mm CRANKSET ONE1 TAM38D-B34NC, 34T

REAR DERAILLEUR SHIMANO SLX RD-M7100 Shadow Plus

SHIMANO BB-MT500, Press Fit BRAKES

WHEELSET SHIMANO MT400 hubs, Stars J25D rims, Sapim Leader spokes

SHIMANO SLX SL-M7100-R RapidFire Plus, 12-speed

TIRES Schwalbe Rapid Rob KevlarGuard, 29x2.25"

SIZE 15.5"(S), 17.5"(M)

MODO XF 979 TR

MATTE BORDEAUX/YELLOW/BLACK



Carbon MTB Trail SU-01, Advanced FRAME

Trail Geometry, Travel 130 mm, Carbon swingarm, Boost Thru Axle

12x148 mm

RockShox Revelation, Tapered, 15x110mm axle, 140mm travel

REAR SUSPENSION RockShox Monarch RT3

190/51mm

CRANKSET SHIMANO SLX FC-M7120 Hollow-

tech II, 34T

REAR DERAILLEUR SHIMANO XT RD-M8100 Shadow

SHIFTER SHIMANO SLX SL-M7100-R

RapidFire Plus, 12-speed

BRAKES SHIMANO BL-M6000/BR-M615

> hydraulic disc brake, SHIMANO BL-M6000/BR-M615, hydraulic

disc brake

WHEELSET DT Swiss M 1900 Spline 30

TIRES WTB Trail Boss Comp. 29x2.40"

SIZE 15.5"(S), 17.5"(M)

MODO TEAM 29 ELITE



MATTE CARBON/HOLOGRAM CHROME

Carbon MTB Race Pro High Modulus, Advanced Race Geometry, Boost Thru Axle FRAME

FORK DT Swiss OPM O.D.L. 100, Tapered, 15x100mm axle, 100mm travel

CRANKSET SHIMANO XT FC-M8100 Hollowtech II. 34T REAR DERAILLEUR SHIMANO XT RD-M8100 Shadow Plus

SHIFTER SHIMANO DEORE XT SL-M8100 RapidFire Plus, 12-speed BRAKES SHIMANO XT BL-M8100/BR-M8100, hydraulic disc brake

WHEELSET DT Swiss X 1700 Spline 25 Tubeless

TIRES Schwalbe Racing Ray Performance TL-Ready, 29x2.25°, ADDIX / Schwalbe Racing Ralph Performance TL-Ready, 29x2.25°, ADDIX Speedgrip

15.5"(S), 17.5"(M) SIZE

MODO XP 969



Carbon MTB Race Pro Mid Modulus, Race Geometry, Boost Thru Axle 148x12 mm

FORK DT Swiss OPM O.D.L. 100. Tapered, 15x100mm axle, 100mm travel

CRANKSET SHIMANO SLX FC-M7100 Hollowtech II, 34T SHIMANO SLX RD-M7100 Shadow Plus REAR DERAILLEUR

SHIFTER SHIMANO SLX SL-M7100-R RapidFire Plus, 12-speed BRAKES SHIMANO BL-M6000/BR-M615, hydraulic disc brake

WHEELSET DT Swiss X 1900 Spline 25 Tubeless

Schwalbe Racing Ray Performance TL-Ready, 29x2.25", ADDIX / Schwalbe Racing

Ralph Performance TL-Ready, 29x2.25", ADDIX Speedgrip

SIZE 15.5"(S), 17.5"(M)

FRAME

TIRES

MODO XP 929



Carbon MTB Race Pro Mid Modulus, Race Geometry, Boost Thru Axle 148x12 mm FRAME FORK RockShox Recon RL, Tapered, SoloAir, 15x100mm axle, remote Lockout, 100mm travel

ONE1 TAM38D-B34NC, 34T CRANKSET

REAR DERAILLEUR SHIMANO SLX RD-M7100 Shadow Plus

SHIFTER SHIMANO SLX SL-M7100-R RapidFire Plus, 12-speed BRAKES SHIMANO BL-MT401/BR-MT400, hydraulic disc brake WHEELSET SHIMANO MT400 hubs, Stars J25D rims, Sapim Race spokes TIRES Schwalbe Racing Ralph Performance, 29x2.25", ADDIX SIZE

15.5"(S), 17.5"(M)

MODO XP 919



Alu X6 Ultralite, Race Geometry, Boost Thru axle 148x12mm

FORK RockShox 30 Silver TK, Tapered, SoloAir, QR Type, remote Lockout, 100mm travel

CRANKSET ONE1 TAM38D-B34NC, 34T

FRAME

REAR DERAILLEUR SHIMANO SLX RD-M7100 Shadow Plus

SHIFTER SHIMANO SLX SL-M7100-R RapidFire Plus, 12-speed BRAKES SHIMANO BL-MT401/BR-MT400, hydraulic disc brake WHEELSET SHIMANO MT400 hubs, Stars J25D rims, Sapim Race spokes TIRES Schwalbe Racing Ralph Performance, 29x2.25", ADDIX

15.5"(S), 17.5"(M)

MATTE SILVER/BLACK/PINK

Alu X6 Ultralite, Race Geometry, Boost Thru axle 148x12mm FRAME

FORK RockShox 30 Silver TK, Tapered, SoloAir, QR Type, remote Lockout, 100mm travel

CRANKSET ONE1 TAM38D-B34NC, 34T

REAR DERAILLEUR SHIMANO SLX RD-M7100 Shadow Plus

SHIFTER SHIMANO SLX SL-M7100-R RapidFire Plus, 12-speed BRAKES SHIMANO BL-MT401/BR-MT400, hydraulic disc brake WHEELSET SHIMANO MT400 hubs, Stars J25D rims, Sapim Leader spokes

TIRES Schwalbe Rapid Rob KevlarGuard, 29x2.10"

SIZE 15.5"(S), 17.5"(M), 19.0"(L)

MODO XC 889/887



Alu 6061 T6 Double Butted, Smooth Welding, Sport Geometry, Inner cable routing

FORK SR Suntour XCR32 LOR, 1-1/8", Air, QR Type, Lockout, 100mm travel

CRANKSET SHIMANO FC-MT500, 36-26T REAR DERAILLEUR SHIMANO XT RD-M781 Shadow

FRAME

SHIFTER

SHIMANO DEORE SL-M6000-R RapidFire Plus, 10-speed, SHIMANO DEORE SL-

M6000-L RapidFire Plus, 2-speed

BRAKES SHIMANO BL-MT200/BR-MT200, hydraulic disc brake WHEELSET SHIMANO TX505 hubs, Stars J20S rims, Sapim Zinc spokes TIRES Impac SmartPac, 28x1.75" / Impac SmartPac, 27.5x2.10"

SIZE 16.0"(S), 18.0"(M) / 14.0"(XS) **MODO XC** 879/877



FRAME Alu 6061 T6 Double Butted, Smooth Welding, Sport Geometry, Inner Cable Routing

FORK SR Suntour XCR32 LOR, 1-1/8", Air, QR Type, Lockout, 100mm travel

CRANKSET SHIMANO FC-MT210, 46-30T REAR DERAILLEUR SHIMANO DEORE RD-M592 Shadow

SHIFTER SHIMANO ALTUS SL-M2010-2L RapidFire Plus, 2-speed, SHIMANO ALTUS SL-

M2010-9R RapidFire Plus, 9-speed

BRAKES SHIMANO BL-MT200/BR-MT200, hydraulic disc brake WHEELSET SHIMANO TX505 hubs, Stars J20S rims, Sapim Zinc spokes TIRES Impac SmartPac, 28x1.75" / Impac SmartPac, 27.5x2.10"

16.0"(S), 18.0"(M) / 14.0"(XS)

MODO XC 869/867



Alu 6061 T6 Double Butted, Smooth Welding, Sport Geometry, Inner Cable Routing FRAME

FORK SR Suntour XCR32 LO, 1-1/8", Coil, QR Type, 100mm travel

CRANKSET SHIMANO FC-MT210, 46-30T REAR DERAILLEUR SHIMANO DEORE RD-M592 Shadow

SHIFTER SHIMANO ALTUS SL-M2010-2L RapidFire Plus, 2-speed, SHIMANO ALTUS SL-

M2010-9R RapidFire Plus, 9-speed

BRAKES SHIMANO BL-MT200/BR-MT200, hydraulic disc brake WHEELSET SHIMANO TX505 hubs, Stars J20S rims, Sapim Zinc spokes TIRES Impac SmartPac, 28x1.75" / Impac SmartPac, 27.5x2.10"

SIZE 16.0"(S), 18.0"(M) / 14.0"(XS)

MATTE BLACK/CHROME SILVER

MODO XC 859/857



MODO XC 819/817



MATTE PURPLE/PINK

FRAME Alu 6061 T6 Double Butted, Smooth Welding, Sport Geometry, Inner cable routing
FORK SR Suntour XCM HLQ, 1-1/8°, Coil, QR Type, Hydraulic Lockout, 100mm travel

CRANKSET SHIMANO FC-TY501, 46-30T
REAR DERAILLEUR SHIMANO DEORE RD-M591-L

SHIFTER SHIMANO ALTUS SL-M315-2L RapidFire Plus, 2-speed, SHIMANO ALTUS SL-M315-

8R RapidFire Plus, 8-speed

 BRAKES
 SHIMANO BL-MT200/BR-MT200, hydraulic disc brake

 WHEELSET
 SHIMANO TX505 hubs, Stars J20S rims, Sapim Zinc spokes

 TIRES
 Impac SmartPac, 28x1.75*/ Impac SmartPac, 27.5x2.10*

SIZE 16.0"(S), 18.0"(M) / 14.0"(XS)

FRAME Alu 6061 T6 Double Butted, Smooth Welding, Sport Geometry, Inner Cable Routing

SR Suntour XCT, 1-1/8", Coil, QR Type, Hydraulic Lockout, 100mm travel

CRANKSET SHIMANO FC-TY501, 46-30T
REAR DERAILLEUR SHIMANO ALTUS RD-M310-L
SHIFTER SHIMANO ALTUS SL-M315-21

FORK

SHIMANO ALTUS SL-M315-2L RapidFire Plus, 2-speed, SHIMANO ALTUS SL-M315-

8R RapidFire Plus, 8-speed

 BRAKES
 SHIMANO BL-MT200/BR-MT200, hydraulic disc brake

 WHEELSET
 SHIMANO TX505 hubs, Stars J20S rims, Sapim Zinc spokes

 TIRES
 Impac SmartPac, 28x1.75*/ Impac SmartPac, 27.5x2.10*

 SIZE
 16.0*(S), 18.0*(M) / 14.0*(XS)

5-YEAR FRAME WARRANTY

A warranty only applies to manufacturing defects of the frame and the way it was constructed and does not apply to the finish / coating of the frame and its accessories.

Making a claim against the warranty is subject to the condition that the frame is regularly inspected by an authorized SUPERIOR service station, and that the check is performed at least once per the calendar year. The date on which the bicycle was purchased is considered to be the first day of the warranty period. The regular service inspections must be confirmed with an entry in the chart in the Warranty Card (the penultimate page in the User Manual). The warranty is only valid if you have this document showing regular inspections. The costs relating to the service inspections are covered by the customer alone.

The date of the purchase counts as the opening date for the warranty period.

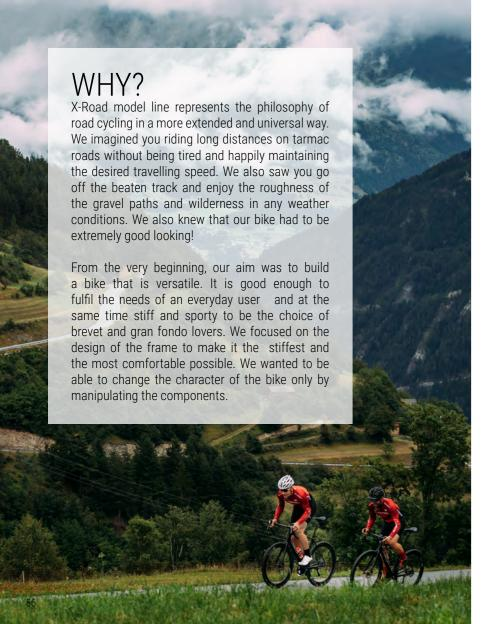


WE OFFER A 5-YEAR FREE WARRANTY ON SUPERIOR FRAMES FROM 2020 COLLECTION.

52.



54.



THE **DESIGN**AND **GEOMETRY**

X-Road is simple! We hide cables inside and put auxiliary inner tubes to make the service precise and easy. This together with hidden seatpost clamp, gives the bike stealthy look.

New X-Road has **very short chainstays**, a solution that makes the bike **agile**, **fast and playful** in the light terrain. It has also the **head tube taller** to provide a more upright position and to enhance comfort during long rides.



CARBON FIBRE

This widely used composite material is still one of the most creativity inspiring. Not only does it let achieve great stiffness and rigidity but also support unconventional frame shapes. In crucial points of X-Road frames, we used special shock absorbing structures which work as micro suspension (Micro Suspension Technology).



MICRO SUSPENSION

The fork more resistant to loads from braking powers is now stiffer and equipped with "micro suspension" which absorbs micro shocks and protect your wrists. The special shock-absorbing weaveof carbon fibres was also used in the seat stays and top tube.

12-millimetre axle ensures stiffness of the wheel-fork structure giving you confidence while taking turns, especially at high speed.

Thanks to disc brakes, the clearance allows for tires as wide as 40 millimetres.

SAME **FRAME**, DIFFERENT **SPECS**

In both models, we used the best components to make you perfectly satisfied. The narrow seatpost provides additional comfort and tire width depending on the purpose may vary from 28 in **Gran Fondo** bikes to 40 millimetres with enhanced grip in **gravel bikes**.





INTERNAL CABLE ROUTING

Integrated cockpit with cables hidden in the handlebars (the highest models) and frame internal cable routing is responsible for X Road clean and sexy look.

FLAT MOUNT DISC BRAKES

Flat Mount disc brakes reduce the bike weight, enhance aerodynamics and refine the look.

MUDGUARD READY MOUNT

To make sure it is possible, we wanted a solution which will give you the natural feel of riding a normal MTB with every pedal stroke you take. This is possible thanks to an intuitive power supply by Shimano STEPS and its three-mode system.



X-ROAD TEAM ISSUE R

MATTE TROOPER GREEN/BLACK/RED



FRAME Carbon X-Road Race Mid Modulus, Road Advanced Geometry, Disc

Brake Flat Mount, 12mm Thru Axles, Inner cable routing, mud-

X-Road Team Issue 28",

Carbon rigid, Ahead 1-1/8x1.5", 12x100mm axle

CRANKSET SHIMANO ULTEGRA FC-R8000 Hollowtech II. 50-34T

REAR DERAILLEUR SHIMANO ULTEGRA RD-RX805 Shadow Plus

SHIFTER SHIMANO ULTEGRA ST-R8070 Di2,

11-speed

BRAKES SHIMANO ULTEGRA STR8070 / BRR8070, hydraulic disc brake

WHEELSET DT Swiss ERC 1400 Spline 47

Tubeless

RES Schwalbe Pro One Evo, 28x1.20",

ADDIX

ZE 52cm(S), 54cm(M), 56cm(L),

58cm(XL)

5

X-ROAD TEAM COMP MATTE TROOPER GREEN/CHROME/BLACK



X-ROAD TEAM ELITE



FRAME Carbon X-Road Race Mid Modulus, Road Advanced Geometry, Disc Brake Flat

Mount, 12mm Thru Axles, Inner cable routing, mudguards readY

FORK X-Road Team Issue 28", Carbon rigid, Ahead 1-1/8x1.5", 12x100mm axle CRANKSET SHIMANO ULTEGRA FC-R8000 Hollowtech II 50-34T

REAR DERAILLEUR SHIMANO ULTEGRA RD-RX800 Shadow Plus SHIFTER SHIMANO ULTEGRA ST-R8025, 11-speed

BRAKES SHIMANO ULTEGRA ST-R8020/BR-R8070, hydraulic disc brake

WHEELSET DT Swiss ER 1600 Spline 32 Tubeless TIRES Schwalbe Pro One Evo. 28x1.20". ADDIX SIZE 52cm(S), 54cm(M), 56cm(L), 58cm(XL)

> Carbon X-Road Race Mid Modulus, Road Advanced Geometry, Disc Brake Flat Mount, 12mm Thru Axles, Inner cable routing, mudguards ready

X-Road Team Elite 28", Carbon rigid, Ahead 1-1/8x1.5", 12x100mm axle

CRANKSET SHIMANO 105 FC-R7000 Hollowtech II 50-34T

REAR DERAILLEUR SHIMANO 105 RD-R7000 Shadow SHIFTER SHIMANO ULTEGRA ST-R8025, 11-speed

FRAME

FORK

BRAKES SHIMANO 105 ST-R7020/BR-R7070, hydraulic disc brake

WHEELSET DT Swiss C 1800 Spline 23 Tubeless TIRES Schwalbe Pro One Evo. 28x1.20". ADDIX SIZE 52cm(S), 54cm(M), 56cm(L), 58cm(XL)



FRAME Carbon X-Road Race Mid Modulus, Road Advanced Geometry, Disc

Brake Flat Mount, 12mm Thru Axles, Inner cable routing, mud-

guards ready

X-Road Team Comp 28", Carbon rigid. Ahead 1-1/8x1.5".

12x100mm axle

CRANKSET SHIMANO GRX FC-RX600, 40T

REAR DERAILLEU SHIMANO GRX RD-RX812 Shadow

SHIFTER SHIMANO GRX BL-RX600.

11-speed

BRAKES (F/R) SHIMANO GRX ST-RX600/ BR-RX400, hydraulic disc brake,

SHIMANO GRX BL-RX600/BR-

RX400, hydraulic disc brake

WHEELSET DT Swiss G 1800 Spline 25 Tubeless

Schwalbe G-One Allround Race-

Guard, 28x1.50"

52cm(S), 54cm(M), 56cm(L),

58cm(XL)

X-ROAD ISSUE



MATTE SMOKY ALU/BLACK

X-ROAD COMP



MATTE BLACK/DARK SILVER

Alu X6 Ultralite X-Road Race, Road Advanced Geometry, Disc Brake Flat Mount, FRAME

Inner cable routing, mudguadrs ready

FORK X-Road Issue 28", Carbon/alloy rigid, Ahead 1-1/8x1.5", 12x100mm axle

CRANKSET SHIMANO 105 FC-R7000 Hollowtech II 50-34T

REAR DERAILLEUR SHIMANO 105 RD-R7000 Shadow SHIFTER SHIMANO 105 ST-R7025, 11-speed

BRAKES SHIMANO 105 ST-R7020/BR-R7070, hydraulic disc brake WHEELSET ONE1 MTR10/MTF15 hubs, Stars J18SF rims, Sapim Race spokes TIRES Schwalbe One Performance RaceGuard, 28x1,20", ADDIX

SIZE 52cm(S), 54cm(M), 56cm(L), 58cm(XL)

FRAME Alu X6 Ultralite X-Road Race, Road Advanced Geometry, Disc Brake Flat Mount,

Inner cable routing, mudguadrs ready

FORK X-Road Comp 28", Carbon/alloy rigid, Ahead 1-1/8x1.5", 12x100mm axle

CRANKSET SHIMANO SORA FC-R345, 50-34T REAR DERAILLEUR SHIMANO SORA RD-R3000

SHIFTER

BRAKES SHIMANO ST-R3000, BR-RS305 Mechanical

SHIMANO ST-R3000, 9-speed ONE1 MTR10/MTF15 hubs, Stars J18SF rims, Sapim Race spokes WHEELSET

TIRES Schwalbe One Performance RaceGuard, 28x1,20", ADDIX

SIZE 52cm(S), 54cm(M), 56cm(L), 58cm(XL)

X-ROAD ELITE

MATTE TROOPER GREEN/BLACK/RED



FRAME Alu X6 Ultralite X-Road Race, Road Advanced Geometry, Disc Brake

Flat Mount, Inner cable routing,

mudguadrs ready

FORK X-Road Elite 28", Carbon/ alloy rigid, Ahead 1-1/8x1.5",

12x100mm axle

CRANKSET SHIMANO GRX FC-RX600, 40T

REAR DERAILLEUR SHIMANO GRX RD-RX810 Shadow

SHIFTER SHIMANO GRX BL-RX600,

11-speed

BRAKES SHIMANO GRX ST-RX600/

BR-RX400, hydraulic disc brake, SHIMANO GRX BL-RX600/BR-

RX400, hydraulic disc brake

ONE1 MTR10/MTF15 hubs, Stars

J18SF rims, Sapim Race spokes

Schwalbe G-One Allround Race-

Guard, 28x1.50"

SIZE 52cm(S), 54cm(M), 56cm(L),

WHEELSET

TIRES

58cm(XL)

JUST KEEP RIDING If you do not believe in racing but still like to travel on your bike peacefully, Superior Urban collection offers a wide variety of **comfortable utility bikes** for every user. Fast on tarmac roads, ready to enter dusty trails somewhere in the countryside and prepared to fight with curbs, pavements and tram rail Urban bike is a reliable vehicle for a noncompetition focused biker. Equipped with a front shock it can smoothly cope with the roughness of the terrain, a rear rack, fenders and lights make it an ideal everyday commuter bicycle. Standard mechs and brakes, as well as accessible spare parts, allow you to enjoy this versatile bicycle for **years**. Predestined to serve you. Have a nice journey!

STK 700



MATTE BLACK

FRAME All

FORK SR Suntour NEX HLO, 1-1/8", Coil, QR Type, 50mm travel

CRANKSET SHIMANO FC-T521L 48-36-26T

REAR DERAILLEUR SHIMANO XT RD-T8000 Shadow

HIFTER SHIMANO XT SL-M780 RapidFire Plus, 2-speed, SHIMANO XT SL-M780 RapidFire

Plus, 10-speed

BRAKES SHIMANO BL-MT401/BR-MT400, hydraulic disc brake

WHEELSET SHIMANO TX505/DH-3D37 hubs, Stars J19DC rims, Sapim Leader spokes

TIRES Schwalbe Road Cruiser, 700x40C, Reflective tape

SIZE 48cm, 53cm, 58cm

STK 700 LADY



MATTE BLACK

FRAME

FORK SR Suntour NEX HLO, 1-1/8", Coil, QR Type, 50mm travel

CRANKSET SHIMANO FC-T521L 48-36-26T

REAR DERAILLEUR SHIMANO XT RD-T8000 Shadow

SHIFTER SHIMANO XT SL-M780 RapidFire Plus, 2-speed, SHIMANO XT SL-M780 RapidFire

Plus, 10-speed

BRAKES SHIMANO BL-MT401/BR-MT400, hydraulic disc brake

WHEELSET SHIMANO TX505/DH-3D37 hubs, Stars J19DC rims, Sapim Leader spokes

TIRES Schwalbe Road Cruiser, 700x40C, Reflective tape

IZE 44cm, 48cm, 53cm

STK 500

MATTE COFFEE BLACK



FRAME

SR Suntour NEX-DS, 1-1/8", Coil,

QR Type, 50mm travel

SHIMANO ACERA FC-M371, CRANKSET 48-36-26T

REAR DERAILLEUR SHIMANO DEORE RD-M592

SHIFTER SHIMANO DEORE SL-M590

RapidFire Plus, 3-speed, SHIMANO DEORE SL-M590 RapidFire Plus,

BRAKES SHIMANO BL-MT200/BR-MT200,

hydraulic disc brake

WHEELSET SHIMANO TX505/DH-3D37 hubs, Stars J19DC rims, Sapim Leader

spokes

TIRES Schwalbe Road Cruiser, 700x40C,

Reflective tape

48cm, 53cm, 58cm





FRAME

SR Suntour NEX-DS, 1-1/8", Coil, FORK

QR Type, 50mm travel

CRANKSET SHIMANO ACERA FC-M371,

48-36-26T

REAR DERAILLEUR SHIMANO DEORE RD-M592

Shadow

SHIFTER SHIMANO DEORE SL-M590

RapidFire Plus, 3-speed, SHIMANO DEORE SL-M590 RapidFire Plus,

SHIMANO BL-MT200/BR-MT200, BRAKES

hydraulic disc brake

WHEELSET SHIMANO TX505/DH-3D37 hubs, Stars J19DC rims, Sapim Leader

spokes

TIRES Schwalbe Road Cruiser, 700x40C,

Reflective tape

44cm, 48cm, 53cm

GLOSS TITANIUM, MATTE COFFEE BLACK

FRAME

SR Suntour NEX-DS, 1-1/8", Coil, QR Type, 50mm travel FORK

SHIMANO FC-TY501, 48-38-28T CRANKSET REAR DERAILLEUR SHIMANO ACERA RD-M360-L SHIFTER SHIMANO ST-EF505, 8-speed

BRAKES SHIMANO ST-EF505-8R/BR-MT200, hydraulic disc brake, SHIMANO ST-EF505/BR-

MT200, hydraulic disc brake

WHEELSET SHIMANO TX505/DH-3D37 hubs, Stars J19DC rims, Sapim Leader spokes

TIRES Schwalbe Road Cruiser, 700x40C, Reflective tape

SIZE 48cm, 53cm, 58cm

STK 400 LADY

STK 400



GLOSS TITANIUM

FRAME

FORK SR Suntour NEX-DS, 1-1/8", Coil, QR Type, 50mm travel

CRANKSET SHIMANO FC-TY501, 48-38-28T REAR DERAILLEUR SHIMANO ACERA RD-M360-L SHIFTER SHIMANO ST-EF505, 8-speed

BRAKES SHIMANO ST-EF505-8R/BR-MT200, hydraulic disc brake, SHIMANO ST-EF505/BR-

MT200, hydraulic disc brake

WHEELSET SHIMANO TX505/DH-3D37 hubs, Stars J19DC rims, Sapim Leader spokes

TIRES Schwalbe Road Cruiser, 700x40C, Reflective tape

SIZE 44cm, 48cm, 53cm **STK** 100



MATTE BLACK

FRAME FORK Rigid steel

CRANKSET SHIMANO FC-TY501, 48-38-28T REAR DERAILLEUR SHIMANO FC-TY501, 48-38-28T

SHIFTER SHIMANO ALTUS ST-EF500-L EZ-Fire Plus, 3-speed, SHIMANO ALTUS ST-EF500-7R

EZ-Fire Plus, 7-speed

BRAKES ST-EF5004, SACCON FVD841251 V-BRAKES

WHEELSET ONE1 KTA51R/SHIMANO NEXUS DH-C3000-3N hubs, Stars J19DC rims, Sapim

Leader spokes

Schwalbe Road Cruiser, 700x40C, Reflective tape

SIZE 48cm, 53cm, 58cm

STK 100 LADY



MATTE BLACK

FRAME FORK Rigid steel

CRANKSET SHIMANO FC-TY501, 48-38-28T REAR DERAILLEUR SHIMANO FC-TY501, 48-38-28T

SHIFTER SHIMANO ALTUS ST-EF500-L EZ-Fire Plus, 3-speed, SHIMANO ALTUS ST-EF500-7R

EZ-Fire Plus, 7-speed


BRAKES ST-EF5004, SACCON FVD841251 V-BRAKES

WHEELSET ONE1 KTA51R/SHIMANO NEXUS DH-C3000-3N hubs, Stars J19DC rims, Sapim

Leader spokes

Schwalbe Road Cruiser, 700x40C, Reflective tape TIRES

48cm, 53cm



70.

SUPERIOR JUNIOR BIKES

Children deserve bikes they will love because bikes are best memory makers! And making friends becomes so easy while on a bike!

At Superior we believe that love for bikes starts early and lasts long. Superior Junior collection is an invitation to the world of cycling passion and never ending fun! As all riders are children inside!



LOW WEIGHT

It is important as children's bodies are weaker. The lighter bike is, the less tired children are during trips, and the more confident they feel on a bike. The weight is also the key factor during first races and training sessions. Little champions appreciate a light and playful bike which gives them a chance to excel. Apart from that, all children know what fun is to brake and accelerate faster than your friends! With a light bike it's easy!

DRIVE SUITED FOR TINY BODIES

Shorter cranks mean more efficient pedalling and more space between pedals and the ground. This let natural spin and helps children feel safe on a bike. Like in adult race bikes we got rid of unnecessary chainrings and left 1x. It's lighter, less confusing for little beginners and perfectly enough to fulfill their needs.



RESIZED BRAKE LEVERS

To ensure suitable braking power Junior bikes haveresized brake levers which fit children's fingers. It enhances safety and boosts children's confidence as it helps them control their bikes in a natural way.





KID-FRIENDLY PARTS

All Junior bikes are equipped with saddles and grips conveniently fitted to children's anatomy. This make them feel comfortable on their bikes no matter if they have only started riding their bike or have rich cycling experience.



73

TEAM 27 ISSUE

MATTE BLACK/CHROME/TEAM RED

FRAME

SHIFTER

BRAKES

WHEELSET

Alu X6 Ultralite, Race Geometry, Conical Head Tube, Inner cable

RockShox 30 Silver TK, Tapered, SoloAir, QR Type, remote Lockout,

100mm travel

CRANKSET REAR DERAILLEUR

ONE1 TAM38J-D32NC, 32T SHIMANO SLX RD-M7100 Shadow

SHIMANO SLX SL-M7100-R RapidFire Plus, 12-speed

SHIMANO BL-MT401/BR-MT400,

hydraulic disc brake

ONE1 hubs, Stars J18SF rims, Sapim Laser spokes

Schwalbe Racing Ray Performance

TwinSkin TL-Ready, 27.5x2.25",

13.0"(XS), 15.5"(S)



MATTE BLACK/CHROME/TEAM RED



FRAME

Alu 6061 T6 Double Butted, Advanced Junior

Geometry, 1xOptimized, BB BSA,

SR dropout

SR Suntour XCR, 1-1/8", Air, QR Type, remote lockout, 100mm

Wheel Top SXB4BL-WM, 32T REAR DERAILLEUR SHIMANO DEORE RD-M6000

> Shadow Plus SHIMANO DEORE SL-M6000-R

SHIFTER RapidFire Plus, 10-speed

BRAKES SHIMANO BL-MT200/BR-MT200,

hydraulic disc brake

WHEELSET ONE1 hubs, Stars J18SF rims, Sapim Laser spokes

Schwalbe Racing Ray Performance

TwinSkin TL-Ready, 27.5x2.25",

13.0"(XS), 15.5"(S)

TEAM 24

MATTE BLACK/CHROME/TEAM RED

TEAM 20 MATTE BLACK/CHROME/TEAM RED



FRAME
Alu 6061 T6 Double Butted,
Advanced Junior Race Geometry, Disc Brake Flat Mount,1x
Optimized

FORK
SR Suntour XCR Air, 1-1/8", QR
Type, Lockout, 80mm travel

CRANKSET
Wheel Top SXB4BL-WM, 28T

REAR DERAILLEUR
SRAM X7

SHIFTER
SRAM X5 Trigger Shifter, 9-speed

TEKTRO HD-M291/HD-M290, hvdraulic disc brake. TEKTRO

hydraulic disc brake, TEKTRO HD-M291/HD-R310, hydraulic disc brake

ONE1 hubs, Stars J18SF rims, Sapim Laser spokes

TIRES Schwalbe Rocket Ron Perfor-

mance, 24x2.10", ADDIX

SIZE 11.0"



Alu 6061 T6 Double Butted, Advanced Junior Race Geometry, Disc Brake Flat Mount,1x Optimized Racer XC20" U-Big, Hi-ten rigid, Ahead 1-1/8", V-Brake, QR Type Wheel Top SXB4BL-WM, 28T CRANKSET REAR DERAILLEUR SHIMANO TX RD-FT35-A SHIMANO TY SL-RS45-7R Revo-Shift, 7-speed TEKTRO HD-M291/HD-R310, BRAKES hydraulic disc brake WHEELSET ONE1 hubs, Stars J18SF rims, Sapim Laser spokes Schwalbe Crazy Bob, 20x2.10", ADDIX 9.0"

ZE 9.0

MATTE LIME GREEN/NEON YELLOW

FRAME Alu 6061 T6 Double Butted, Advanced Junior Geometry,1x Optimized

FORK F.L.Y.28", Hi-ten rigid, Ahead 1-1/8", V-Brake, QR Type

Wheel Top SXB4BL-WM, 32T CRANKSET

REAR DERAILLEUR SHIMANO DEORE RD-M592 Shadow

SHIMANO ALTUS SL-M2010-9R RapidFire Plus, 9-speed SHIFTER

BRAKES TEKTRO 855AL

WHEELSET ONE1 hubs, Stars J19SZ rims, Sapim Zinc spokes TIRES Schwalbe Smart Sam Performance, 27.5x2.10", ADDIX

SIZE 13.0"



F.L.Y. 24



MATTE DARK GREY/GREY/NEON RED

FRAME Alu 6061 T6 Double Butted, Advanced Junior Geometry,1x Optimized

FORK F.L.Y.24", Alloy rigid, Ahead 1-1/8", V-Brake, QR Type

Wheel Top SXB4BL-WM, 28T CRANKSET

REAR DERAILLEUR SHIMANO ALIVIO RD-M4000-SGS Shadow

SHIMANO ALTUS SL-M315-8R RapidFire Plus, 8-speed SHIFTER

BRAKES TEKTRO 855AL

WHEELSET ONE1 hubs, Stars J19SZ rims, Sapim Zinc spokes TIRES Schwalbe CX Comp, 24x1.75", Reflective tape SIZE

11.0"



MATTE DARK GREY/GREY/NEON RED

F.L.Y. 20



FRAME Alu 6061 T6 Double Butted, Advanced Junior Geometry,1x Optimized

FORK F.L.Y.20", Alloy rigid, Ahead 1-1/8", V-Brake, QR Type

CRANKSET Wheel Top SXB4BL-WM, 28T REAR DERAILLEUR SHIMANO TX RD-FT35-A

SHIFTER SHIMANO TY SL-RS45-7R RevoShift, 7-speed

BRAKES TEKTRO 855AL

WHEELSET ONE1 hubs, Stars J19SZ rims, Sapim Zinc spokes Schwalbe CX Comp, 20x1.75", Reflective tape TIRES

9.0"

SIZE



RACER XC 27 DB



MATTE BLACK/WHITE/TEAM RED

Alu 6061 T6 Double Butted, Advanced Junior Geometry,1x Optimized FRAME FORK SR Suntour XCT, 1-1/8", Coil, QR Type, Hydraulic Lockout, 100mm travel

Wheel Top SXB4BL-WM, 32T CRANKSET REAR DERAILLEUR SHIMANO ACERA RD-M360-L

SHIFTER SHIMANO ALTUS SL-M315-8R RapidFire Plus, 8-speed SHIMANO BL-MT200/BR-MT200, hydraulic disc brake BRAKES SHIMANO TX505 hubs, Stars J20S rims, Sapim Zinc spokes WHEELSET

TIRES Impac SmartPac, 27.5x2.10" 13.0"(XS), 15.5"(S) SIZE

RACER XC 24



MATTE BLACK/WHITE/TEAM RED

FRAME Alu 6061 T6 Double Butted, Advanced Junior Geometry,1x Optimized

FORK SR Suntour XCT JR24, 1-1/8", Soft Spring, QR Type, 50mm travel

Wheel Top SXB4BL-WM, 28T CRANKSET REAR DERAILLEUR SHIMANO TY RD-TX800

SHIMANO TY SL-RS45-8R RevoShift, 8-speed SHIFTER

BRAKES Tektro 855AL

WHEELSET ONE1 hubs, Stars J19SD rims, Sapim Zinc spokes

TIRES Impac SmartPac, 24x2.10"

11.0"

SIZE

RACER XC 20

MATTE SILVER/BLACK



FRAME Alu 6061 T6 Double Butted,

Advanced Junior Race Geometry, Disc Brake Flat Mount,1x

Optimized

FORK Racer XC20" U-Big, Hi-ten rigid, Ahead 1-1/8", V-Brake, QR Type

CRANKSET Wheel Top SXB4BL-WM, 28T

REAR DERAILLEUR SHIMANO TX RD-FT35-A

SHIFTER

R SHIMANO TX RD-FT35-A SHIMANO TY SL-RS35-7R Revo-

Shift, 7-speed

BRAKES TEKTRO 855AL

WHEELSET ONE1 hubs, Stars J18SF rims,

Sapim Laser spokes

TIRES Impac RidgePac, 20x2.00"

ZE 9.0

MODO XC 24



MATTE PURPLE/PINK

FRAME Alu 6061 T6 Double Butted, Advanced Junior Geometry,1x Optimized
FORK SR Suntour XCT JR24, 1-1/8*, Soft Spring, QR Type, 50mm travel

CRANKSET Wheel Top SXB4BL-WM, 28T
REAR DERAILLEUR SHIMANO TY RD-TX800

SHIFTER SHIMANO TY SL-RS45-8R RevoShift, 8-speed

BRAKES Tektro 855AL

WHEELSET SHIMANO TX505 hubs, Stars J20S rims, Sapim Zinc spokes

TIRES Impac CrossPac, 24x2.00"

11.0"

MODO XC 20



FRAME Alu 6061 T6 Double Butted, Advanced Junior Geometry,1x Optimized

FORK Racer XC20" U-Big, Hi-ten rigid, Ahead 1-1/8", V-Brake, QR Type

CRANKSET Wheel Top SXB4BL-WM, 28T
REAR DERAILLEUR SHIMANO TX RD-FT35-A

SHIFTER SHIMANO TY SL-RS35-7R RevoShift, 7-speed

BRAKES TEKTRO 855AL

WHEELSET ONE1 hubs, Stars J19SD rims, Sapim Zinc spokes

TIRES Impac CrossPac, 20x1.75"

9.0"

SIZE

MATTE PURPLE/PINK



Superior accessories for those who care and for those who don't. Durable, solid, superbly designed by bikers - just for a biker like you!



ONE1 accessories are compatible with all Superior bikes and let customize their look and usage. They are designed to complement your bike configuration, are easy to use and mount. We want you to enjoy your bike, have fun during your rides and feel safe and cared!



ONE1 offers you bike parts and accessories which are thoroughly thought by the crew who have had more than 20-year experience in bike making. We don't know your riding style but we know what is important to feel good on a bike.





ONE1 satisfies the needs of all types of riders: racers, commuters, everyday riders, travellers and adventurers, offering the right choices instead of compromises.

CLOTHES

Protection, comfort, function and look

Superior clothes are visible - equipped with reflective elements to make you seen on the road, they also look good so no-one goes past you uninterested. They protect you from the weather conditions and give you comfort you need to stay on a bike as long as you want to. Designed by bikers for bikers. They are stylish and made of high quality functional materials and equipped with all the premium extras, which you overlook at the first sight, like waterproof pockets, zipped pockets for valuables, YKK zippers, silicone bands to keep cuffs and rear in place.











1. MTB-XC JERSEY SHORT SLEEVE

Made of premium fabrics, equipped with reflective logos at each side, MTB crosscountry jerseys have flattering cut, which feels good while on and off the bike. Lightweight and breathable, with YKK zipper, three rear pockets and additional waterproof zipped pocket to keep your valuables safe, Superior jersey is a great choice for your rides.

3. TRAIL JERSEY SHORT SLEEVE

Made of lightweight and flexible fabric, it features reflective logos and a rear pocket. Casual and loose fit will make you feel great while riding your bike and after it while relaxing with friends.

5. BIB SHORTS BOTTOM LIN

SUPERIOR

The bottom layer designed specially to fit loose Race pants. They have additional cargo space at the rear and at sides. Made of lightweight and breathable fabrics, they provide comfort and hygienic feel. Designed to stay in place inside Race pants thanks to additional pullers.

2. RACE PANTS LOOSE

Designed to withstand dust and mud and crashes, Superior race pants are made of light and durable fabrics. Equipped with YKK zipper and side pockets to allow to get inside liner cargo pants. Designed to fit LINER cargo pants, they are adjustable at the waist with Velcro strap and represent loose casual trail fit to make you feel relaxed during your rides and after them.

4. MTB BIB SHOP

Combine luxurious fabrics and premium seamless fit with reflective elements, XC pro bib shorts will give you unrivalled comfort and performance. Designed for racing, they will be a great companion during long distance rides.







1. TRAIL PRO

Helmet is designed for all-mountain riders that demand the balance of style, protection and ventilation. Internal air channels are combined with open intake and exhaust ports to maximize ventilation. Under visor channels promote airflow to prevent fogging of your eyewear.

3. MTB RACE

Helmet meets racers' needs without any compromises, provides all the features you want in a lightweight and stylish package. Easy fit adjusting system works for a secure and comfortable fit.

5. MTB FUN

It is an everyday helmet with 19 vents that keep your head cool. Comfortable fitting retention systems and lightweight construction makes it ready for any adventure.

7. F.L.Y

Junior helmet delivers fit, function, safety and style. It offers the latest in head protection technology, an easy to adjust fit system, and 13 vents for breathability. Ready for anything the trail throws to your way.

2.TRA

It is a full coverage helmet ideal for all-mountain riders who demand superior protection in hard conditions. Hard shell feature protection in impact areas giving riders the confidence they need to charge harder.

4. MTB SPORT

Head protection for mountain bikers looking for a stylish and great fitting helmet. The helmet features extended coverage at the back of the head for additional protection, internal air channels and 24 vents to keep riders cool. Easy fit adjusting system works for a secure and comfortable fit.

CDUCCBIDE

It is the e-bike helmet for a clean, modern look and urban-friendly cruising. Compatible with R.Light 50 for extra safety during night trips.

.

A helmet designed to keep up with today's young chargers. It helps kids enjoy their first rides well equipped with rear coverage and durable construction. And because style matters - the helmet comes in cool bright













1. BAGS


Bicycle bags are essential for storage of basic bicycle equipment and valuables. In ONE1 bicycle bags you can carry multitool, tube, tyre repair kit, levers, phone, keys, wallet, credit card or cash.

2. LIGHTS

Extremely important part of equipment in low light conditions. In any circumstances: during an all-night ride or a way back home in the evening, ONE lights are easily mounted and last long providing safety and visibility.

3. CYCLE COMPUTERS

ONE1 cycle computers measure your daily performance and distance travelled. Intuitive and easy to operate they are good helpers for every trip.



4. PUMPS

ONE1 offers large service pumps as well as minipumps. Whichever you choose they are essential tools that should not be missing in any bicycle workshop and a jersey pocket. Every ONE pump fits any kind of bicycle valves, they are durable and effective.

5. MULTITOOLS

The absolute 'must have' for every rider. A large selection of different keys can help eliminate most of the problems encountered, such as tightening a loose screw, flat tyre, and even a torn chain.





1. WATER BOTTLE CAGES

Lightweight and durable bottle cages for a secure fit in the frame. Never again lose your bottle during a fast descent!

2. WATER BOTTLES

Hydration is important during every ride. ONE1 bottles are made from BPA free materials. They are very flexible and easy to drink through a wide valve.

3. LOCKS

The bicycle lock helps protect your bike against unwanted theft. ONE1 offers a wide assortment of locks by U-shackle locks, lock-chain combinations, folding locks, cable and chain locks with varying levels of security depending on the conditions in which you move.

4. KICKSTANDS

Strong and high-quality kickstand helps to safely park your bike in every situation.

5. DROPER SEAT POST

With the adjustable saddle height, the technical passages have never been so easy and safe. The telescopic seat post will change your riding style completely.





BIG.VALVE.BOTTLE 600





FOLLOW US:

facebook: SuperiorBikesOfficial

instagram: Superior_bikes

youtube: Superior Bikes Official

web: superiorbikes.eu

The specific details of this brochure do not apply to any particular product supplied or offered for sale. Manufacturers reserve the right to vary specifications, including colours, with or without notice at such times in such manner as deemed appropriate. Major as well as minor changes may be involved. Every effort, however, is made to ensure the accuracy of the particulars contain in this brochure. Consult your Dealer for details regarding the specifications of any featured product. This publication shall not constitute - under any circumstances whatsoever - and fer by the Company to any individual. All sales are made by the Distributor or Dealer subject to and with the benefit of the standard Conditions of Sale and Warranty provided by the Distributor or Dealer, copies of which may be obtained upon request. While efforts are made to ensure specification accuracy, brochures are prepared and printed several months in advance of distribution and consequently cannot always immediately reflect either changes in specification or in some isolated cases the provision of a particular feature. Customers are always advised to discuss specific details with the supplying Dealer, especially if a selection is dependent upon one of the features advertised. Read the owner's amount lifthroughly. Get to know your biocycle and its capabilities.

^{*} Bike and frame weights are based off Superior Bikes pre-production painted frames at time of publication. Weights may vary in final production.

#BEFASTER

Superior is registered trade mark of BIKE FUN International

> Areál Tatry 1445/2 742 21 Kopřivnice

www.superiorbikes.eu